

111 1 111

-

3.0 GALLON COFFEE BREWING SYSTEM

CBS-2160 TOUCHSCREEN SERIES

XTS

LUXU

The 3.0 Gallon CBS-2161 / 2162 XTS Touchscreen Series Coffee Brewers provide flexibility in large sized venues such as Banquet Halls, Large Hotels and Catering Operations. Simplify your daily operations and experience total control of this fully featured Extractor[®] Brewing System via an inviting touchscreen interface display that is intuitive, easy to read and simple to navigate.

XTS

LUX

-

XTS

LUXUS

411

CBS-2161XTS Single Station Brewer*

> CBS-2162XTS Dual Station Brewer*



Shown with TPD-30 Luxus® Dispenser (sold separately)

Perfect taste begins with a simple touch...

User Friendly Touchscreen

Access all controls via an inviting touchscreen interface display that blends intuitive icons with dynamic time and volume data to provide instant visual feedback at any point during programming, diagnostics or the brew cycle.



Streamlined Programming, Diagnostics and Metrics

The Extractor[®] Touchscreen Operating System (ETOS) was engineered for quick and efficient navigation through set-up, programming, diagnostics and daily operational brewing modes.



All Counte	rs
Left Brews	61
L. Brews Act.	72
L. Brews [litr]	234
L. Bypass Act.	0
L. Bypass [litr]	0
Right Brews	46
R. Brews Act.	57
R. Brews [litr]	166
R. Bypass Act.	0
R. Bypass [litr]	0
Fill Valve Act.	1429
Fill Valve [litr]	94
Heater Act.	628
Heater on time	12:41
Touch to ret	urn

Customizable Screens

Customize the start screen to tie your equipment and product offerings into a consistent brand message. You can also create and display individual recipe names for quick and easy access to your most used coffee blends.



XTS[™] Series

Driven by a user friendly touchscreen interface and intuitive software, the XTS series represents the next step in the evolution of FETCO's renown EXTRACTOR[®] brewing technology.



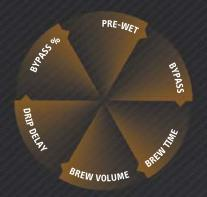
Cascading Spray Dome[™]

Hot tank water flows over clog-free channels built into the dome and virtually eliminates spray head scale buildup – a leading reason for service calls.



Legendary Extractor® Control

Take your coffee to its peak level by unlocking the full freshness, aroma and flavor of your taste profile with the legendary EXTRACTOR[®] brewing technology.



Efficient Design & Construction

FETCO equipment is designed and built to standards well above most others on the market today and can deliver significant energy savings when compared to similar competitor's products.



Modern Convenience

Duplicate profiles and parameters to and from any of the batch buttons on a single machine or copy the information to an unlimited number of brewers via a removable SD card (sold separately).

High Volume Capacity

Pair up with the durable 1.5 or 3.0 TPD thermal dispenser for portable, high-volume coffee service anywhere in your venue.











CBS-2161XTS

Technical Specifications & Product View

ater Inlet " male flare fitting		Minimum Flow 2 gpm [7.6 lpm]		Water Pre 20-75 psi	essure g [138-517 kPa]]		
Electrical Con	figuration	مال (المال ال					ويغ ويوق	
onfiguration Code	Heater Configuration	Voltage	Phase	Wires	KW	Electrical Connection	Max Amp Draw	Gallon [Liter] / Hour
216151 ⁽²⁾	3 X 3.0 kW	200-240	3	3L+G	6.4-9.1	Terminal Block	18.6-22.5	16.4-23.4 [62.0-88.0] ⁽¹⁾
Optional ⁽³⁾	2 X 3.0 kW	200-240	1	2L+G	4.6-6.1	Terminal Block	21.2-25.8	11.8-15.7 [44.0-59.0] ⁽¹⁾
216152 ⁽²⁾	3 X 4.0 kW	200-240	3	3L+G	8.4-12.1	Terminal Block	24.7-28.9	21.6-30.0 [82.0-113.0](1)
Optional ⁽³⁾	2 X 4.0 kW	200-240	1	2L+G	6.1-8.1	Terminal Block	28.1-33.8	15.6-20.8 [59.0-79.0](1
216171	3 X 4.0 kW	480	3	3L+G	12.1	Terminal Block	14.9	27.0 [102.2] ⁽¹⁾
Sold as three phase, highest po Equipment may be field config Compatibile D	jurable to lower-power, sing	Jle-phase configuration usin	ig two heaters.					
009 1.5 Gallon LUX			#	D012 3.0	Gallon LUXUS® Pe			
D-15 Thermal Dispe					rmal Dispenser			

Product Dimensions (HxWxD): 24¹/s" x 9⁵/16" x 13⁷/s" [61.3 x 23.7 x 35.2 cm] Weight (Empty / Filled) 12.8 lbs [5.8 kg] / 24.7 lbs [11.2 kg]

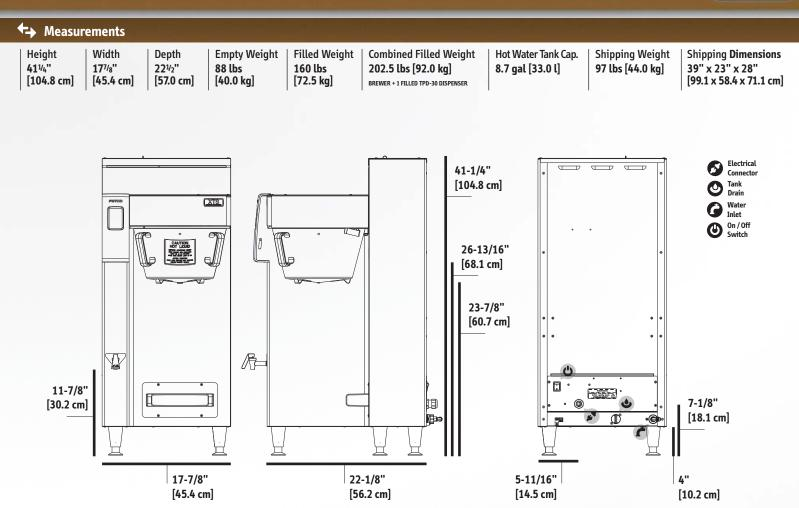


Product Dimensions (HxWxD): 25¹/₂" x 11" x 15¹/₂" [64.8 x 27.9 x 39.4 cm] Weight (Empty / Filled) 18.1 lbs [8.2 kg] / 42.5 lbs [19.3 kg]



🔮 Paper Filter	Brew Basket	
#F004 Standard Paper 20" x 8" Coffee Filter	#B00828004 Stainless Steel 21" x 7" Brew Basket	
#F005 Half-Batch Paper 18 ¹ /2" x 7 ¹ /2" Coffee Filter	#B00828002 Stainless Steel Brew 21" x 7" Basket with Clips*	
	*(clips not shown)	
📛 Cups per Hour*		
8oz. 480 12oz. 320 16oz. * Approximate based on maximum power setting.	240 20oz. 192 2	





Gallery



MANUFACTURED IN THE USA

CBS-2162XTS

Technical Specifications & Product View

Water Inlet ¾" male flare fitting		Minimum Flow Rate 2 gpm [7.6 lpm]		Water Pressure 20-75 psig [138-517 kPa]				
📌 Electrical Con	figuration						يوفونون	
Configuration Code	Heater Configuration	Voltage	Phase	Wires	KW	Electrical Connection	Max Amp Draw	Gallon [Liter] / Hour
E216251	3 X 3.0 kW	200-240	3	3L+G	6.4-9.1	Terminal Block	18.6-22.5	16.4-23.4 [62.0-88.0] ⁽¹⁾
E216252	6 X 3.0 kW	200-240	3	3L+G	12.6-18.1	Terminal Block	36.4-43.7	32.4-46.5 [123.0-176.0](1
E216253	3 X 4.0 kW	200-240	3	3L+G	8.4-12.1	Terminal Block	24.7-28.9	21.6-31.2 [82.0-118.0] ⁽¹⁾
E216254	6 X 4.0 kW	200-240	3	3L+G	16.8-24.1	Terminal Block	48.4-58.1	43.1-60.0 [163.0-227.0](1)
E216272	6 X 3.0 kW	440-480	3	3L+G	13.6-18.1	Terminal Block	19.4-22.2	33.2-44.0 [126.0-167.0](1)
E216271	6 X 4.0 kW	440-480	3	3L+G	20.3-24.1	Terminal Block	26.6-29.4	52.2- 60.0 [197.0- 227.0] ⁽¹

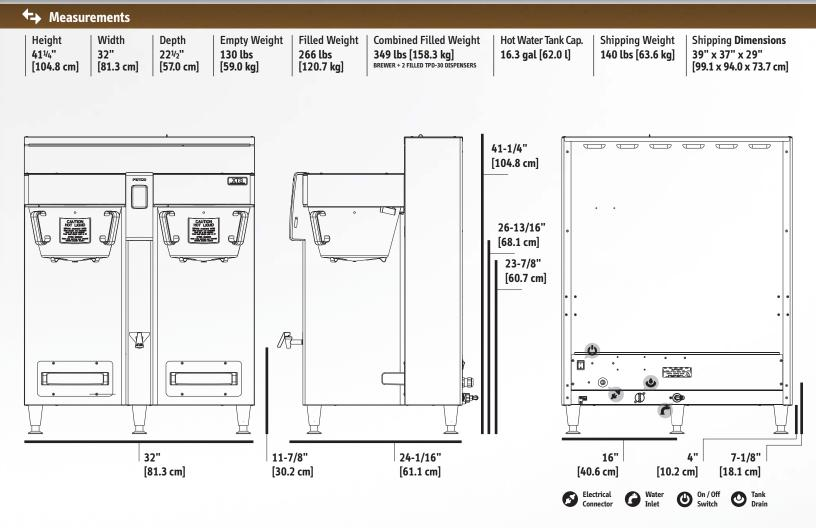
Compatibile Dispensers



* Approximate based on maximum power setting.



MANUFACTURED IN THE USA



🛋 Gallery



Features & Benefits



Feature

1	Touchscreen Interface	Allows for quick and easy access to brew controls.
2	Brew Basket Sensors	Automatically discontinues operation of brew cycle if basket is removed.
3	Reversible Dispenser Guide	Reversible 2-sided guide accommodates both 1.5G and 3.0G TPD Dispensers.
4	Manual Water Faucet	Safely dispenses hot water away from steam and brew basket.
5	Stainless Steel Finish	Withstands the harshest foodservice environments and is durable and easy to clean.



🔀 fetco.com



847.719.3000 1.800.338.2699 USA 847.719.3001 Food Equipment Technologies Co. 600 Rose Road Lake Zurich, IL 60047 USA

#SS14068